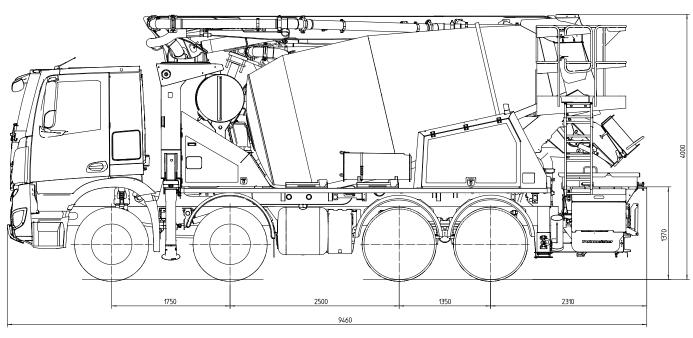


PUMI® 25-4.67 CS

Truck-mounted concrete pump with mixer

CS transfer tube system



Note: Standard version. Subject to technical modifications and errors. Dimensions in mm, for example MB-Arocs, dimensions depending on the vehicle. Pictures contain optional equipments.

Technical data

Boom TMM 25-4				
Number of arms			4	
Reach height		m	24.5	
Horizontal	gross	m	20.0	
reach	net	m	17.3	
Reach depth max.		m	13.6	
Unfolding height		m	5.5	
End hose length		m	3	
Folding system			Z fold (Z)	
Delivery line			DN 125 - 5.5	

Pump TMP 60 CS		
Output	m³/h	56
Delivery pressure	bar	57
Delivery cylinder	Ø mm	230
Stroke	mm	700

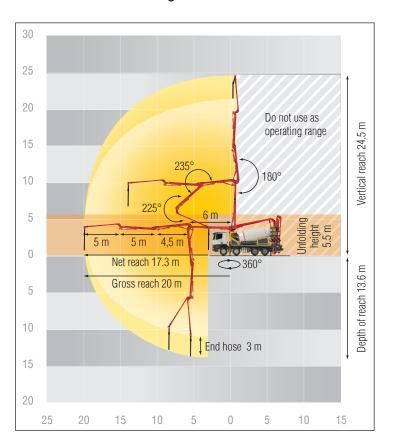
Maximum outputs of $56~m^3/h$ and maximum concrete pressures of 57~bar may be achieved, depending on the equipment of the machine.

It is not possible to achieve maximum outputs and maximum concrete pressures simultaneously.

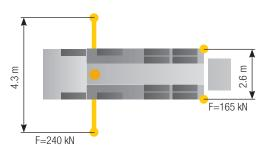
All data maximum theoretical.

Truck mixer 7 cbm		
Nominal capacity	m³	7
Filling ratio	%	60
Drum speed	rpm	1-14
Water tank	Ι	630
vvator tariit	1	000

Reach information diagram



Support



Delivery scope Standard Line

Agitator radio remot/on site controlled
Agitator safety switch off (RFID)
Box for sponge balls
Bracket for hammer and trowel
Cardan shaft maintenance free
Casted elbow with cleaning port
Central lubrication drum rollers, manual
Central lubrication hinge first arm, manual
Central lubrication hopper, electrically
Chute adjustment hydraulic-electrically
Cleaning spray hose incl. bracket and spray nozzle
Commpressed air connection rear side
Concrete hopper with agitator
Connection for watertank filling, right side
Cover for hopper
Delivery cylinder chromium plated
Delivery line (1-layer) PM40 DN125
Delivery note-box

Bonvery ploton long inc
Drawbar eye
EMC – Ergonic Mixer Control
End hose 3m
EOC – Ergonic Output Control
EPS – Ergonic Pump System
ESC – Ergonic Setup System
Lighting all control elements
Lighting hopper, mounted
Lockable storage space
Mixer drum with 4 end spiral plates
Mudgard plastic
Operating manuals (1 \times paper, 1 \times CD-ROM), spare part list
Paint: 4-color putzmeister standard
Platform for cleaning with drop guard
Radio remote control with display
Rubber collar on concrete hopper

Delivery piston "long life"

Second drip ring on mixer drum		
Slewable and folding chute, steal		
Standard support system (incl. ESC)		
Support plates 4×		
Tool set incl. standard equipment		
Wash-out port lid with slide pin		
Water supply mixer (remote/on site)		
Water tank 630 I, pressure tank		
Water tap under water tank		

See quotation for exact serial delivery scope.
Comprehensive range of options available on request.

Putzmeister Concrete Pumps GmbH | P.O. Box 2152 | 72629 Aichtal | Tel. +49 7127 599-0 | Fax +49 7127 599-520 | pmw@pmw.de Right to make amendments reserved | © by Putzmeister | All rights reserved | Printed in Germany | 1707